# FRESH FRUIT EXPRESS

No added sugars

# Smoothieconcept

freshly mixed for you




100% fruit Smoothies, Milkshakes and Cocktails www.freshfruit.express



# FRESH FRUIT® EXPRESS




















# FRESHLY BLENDED FOR YOU

# Introduction

In 1993, I - Uko Vegter - travelled through Brazil for 5 weeks. Brazilian cuisine has an enormous amount of different dishes, fruits and drinks. Because of the enormous variety of fruit in Brazil, they sell many delicious fresh smoothies. Consequently, I often drank a fresh smoothie from a stall in each city I visited.

When I wanted to expand my business in 2007, I thought back to my travels through Brazil and those delicious, healthy smoothies. I was convinced there would be a market for them in Europe and I decided to introduce them in the Netherlands first. The principle was to offer the same flavours I tasted there to the hospitality sector as a complete concept. By that time, there was much more public attention for health. I responded to that trend by using special frozen smoothie fruit that did not require any added sugar.

In addition, it was important that our smoothies would not be quick to separate. We perfected the process by adding a smoothie base fruitjuice to blend with and introduced three veggie variants. We marketed the fruit and veggie smoothies under the names Fresh Fruit Express and Veggie Express.

But that was not all. To ensure quality, it was very important to use an affordable and very user-friendly blender. Consequently, we developed a range of our own high-quality blenders. Things took off after that. Now, we offer our smoothie concept in 17 countries and are an important blender distributor.

We are very proud of this achievement and our complete solution for the food service industry. We hope that you will get as many positive reactions from your customers as we get from our hospitality entrepreneurs each and every day.

Please feel free to call me or one of my colleagues if you want to know more about our products!



Founder at Fresh Fruit Express International BV

Since 2007, I've been happily working on selling, distributing and developing the smoothie concept. Every day we make customers happy with a healthy choice for their food service and catering establishment.

TASTY, HEALTHY AND EASY



# The concept

#### **Smoothies**

There is a clearly visible trend towards healthier and more conscious eating throughout Europe. Fruit is an indispensable part of a healthy diet. Smoothies align with this trend perfectly, and are sold in the hospitality and catering business more and more.

Fresh Fruit Express has been a fast-growing organisation within Europe with a strong vision and focus since 2007. Fresh Fruit Express aims to stimulate the consumption of fruit and vegetables through the sale of a trendy and healthy fruit & vegetable concept in the food service and catering sectors.

#### Fruits and vegetables

In addition to our 7 Fresh Fruit Express frozen fruit mixes, we also supply 3 Veggie Express frozen veggie mixes that you all prepare with the same Fresh Fruit Express Smoothie base fruitjuice.

#### What do you need?

All you need to get started is one of our professional blenders, the 7 flavours of frozen fruit mixes and 3 flavours of vegetable mixes, the 100% fruit base juice and the Pina Colada instant mix. In addition to attractive promotional materials such as posters and menus, there are also special printed Fresh Fruit Express take-away cups. All these products can be found in our web shop. Look in our web shop to determine exactly what you need.

## What else can you make with our products?

With a small adjustment, our concept can also be used to prepare a fruit milkshake, cocktail, smoothie bowl, dessert, amuse or fruit shot. For a fresh Pina Colada, for example, replace part of the juice with rum, such as Bacardi Lemon.

#### **Our focus**

Taste: only ripe and flavourful fruits are used.

Health: no sugars are added, not even through the Smoothie base juice.

Quick and easy: prepare a smoothie from the freezer in 35 seconds.

Communication: promotion like menu cards to support sales.

Blenders: we support the customer with affordable and very user-friendly blenders.

#### Perfect for the hospitality industry

The Fresh Fruit Express concept offers a company in the foodservice business the possibility of preparing fresh smoothies, fruit milkshakes, smoothie bowls and cocktails with a very low investment.

Our boxes come in different colours so that you can easily find them in your deep-freeze compartment. They also make optimal use of your freezer compartment with 20 fruit mixes in a box.

#### Interested in our concept?

Invite us for a demonstration and we will show you why our concept can be so profitable for you as an entrepreneur. During this demonstration, we will show you how to prepare our smoothies. And we will tell you all the important details of how our smoothie concept can be a very profitable contribution to your business. Naturally, you can also taste the smoothies.

#### FRESH FRUIT® **EXPRESS**



### **SMOOTHIE BASE FRUIT JUICE**

Smoothie base fruit juice for all smoothies, milkshakes, cocktails and smoothie bowls!

The Fresh Fruit Express base fruit juice forms the basis for all our smoothies. Blend 250 ml for a fruit smoothie and 300 ml for a veggie smoothie. You can also use the smoothie base juice for other recipes such as cocktails and smoothie basels! smoothie bowls!

The Fresh Fruit Express smoothie base fruit juice is a combination of apple juice and mango puree. No preservatives or extra sugar has been added to the juice. Because of this we can guarantee a 100% fruit smoothie.

Our smoothie base fruit juice gives our smoothies that unique twist. So that together with our special smoothie fruit they are considered as a unique taste experience.

With 1 pack of Smoothie base fruit juice you can prepare 6 fruit smoothies or 5 veggie smoothies.

Shelf life 7 days after opening the packaging



Fresh Fruit Express Article no. Items per box Price

**Smoothie Base Fruit Juice** 171250

8 x 1,5 liter

**Distributor** 


€ 17,28 excl. VAT € 18,84 incl. VAT

Home delivery (NL)

€ 21,50 excl. VAT € 23,44 incl. VAT



# FRESH FRUIT® EXPRESS



# 100% FRUIT!

# Fresh Fruit Express Fruit Smoothies

#### Why Fresh Fruit Express?

Fresh Smoothies are an important category in the hospitality and catering industry. Fresh Fruit Express is a handy Smoothie concept that allows you to respond to this health trend with a relatively small investment in a professional blender. Fresh Fruit Express offers 7 different frozen fruit combinations, smoothie base juice and Pina Colada instant mix. This allows you to prepare a delicious Smoothie, Fruit Milkshake, Cocktail or Smoothie bowl quickly and easily.

Each bag contains 150 g of special deep-frozen fruit. Smoothie base juice also consists of 100% Smoothie fruit. With 250 ml of base smoothie juice and a bag of frozen fruit, you can prepare a delicious fresh 100% fruit Smoothie of 400 ml in 35 seconds, directly from the freezer.

The Fresh Fruit Express Smoothies will not separate for 4-5 hours after preparation, which also makes it easy to prepare them well before consumption. With the Fresh Fruit Express blender, you can prepare 240 fresh Smoothies in 1 hour.

#### **Blender**

For best results, use the professional low-noise blenders of our own brand or one of the other brands from our web shop. These blenders are available starting at as little as € 200,- excl. VAT and only available via Fresh Fruit Express.

#### **Preparation method**

- 1. Pour 250 ml of Smoothie base juice into a professional blender.
- 2. Then empty the frozen bag with 150 g of frozen fruit into the blender. (For a fruit milkshake, also add frozen yoghurt, soft serve or ice cream).
- 3. Blend your combination.
- 4. Pour the ± 400 ml Smoothie, Milkshake or Cocktail in a large glass or in a Fresh Fruit Express disposable and present it with a straw of at least 8 mm.
- 5. In our blenders, you can prepare up to 3 smoothies at the same time.

#### **Ordering**

The 7 frozen fruit mixes, the 3 frozen veggie mixes, the smoothie base fruit juice and the Pina Colada instant mix are available at your distributor. See our website for order lists and preparation lists.

#### **Shelf life**

Our 7 frozen fruit mixes, the base fruit juice and the Pina Colada instant mix are available from almost all wholesalers and have a minimum shelf life of 6-12 months. You can enjoy selling fresh smoothies with our frozen concept during the whole year!



# **Veggie Express Veggie Smoothies**

More and more consumers are aware of the relationship between health and nutrition. Fresh Fruit Express has been responding to this trend for several years now with a unique Fruit Smoothie Concept. Every hospitality entrepreneur can quickly and easily prepare delicious Fruit Smoothies made from fresh fruit using frozen bags of various Fruit combinations, Smoothie base fruit juice and a blender.

We saw a growing demand for Veggie smoothies. Fresh Fruit Express has succeeded in developing a truly tasty Vegetable Smoothie concept under the name Veggie Express. Three well-balanced vegetable combinations in sachets of 150 g, supplemented Blender with 300 ml Fresh Fruit Express Smoothie base fruit juice form the basis of these very For best results, use the professional low-noitasty Veggie Smoothies.

You don't need much to get started with the Veggie Express Smoothies concept. All you need is a good blender, Smoothie base juice and our 3 Veggie Express vegetable mixes.

The 3 vegetable mixes of Veggie Express and Smoothie base juice of Fresh Fruit Express are available through your wholesaler. See our website for order lists and preparation lists.

#### **Preparation method**

- 1. Pour 300 ml of Smoothie base fruit juice into a professional blender.
- 2. Then empty the frozen Veggie sachet with 150 g of frozen vegetables into the blender.
- 3. Blend your combination.
- 4. Pour the smoothie into a glass or a 400 ml disposable cup and present it with a straw of at least 8 mm.
- 5. In our blenders, you can prepare up to 3 smoothies at the same time.


se blenders of our own brand or one of our other brands. These blenders are available starting at as little as € 200,- excl. VAT and are only available at Fresh Fruit Express web-

Request free posters, menu and table cards from Fresh Fruit Express to support this unique and fresh Veggie Smoothie concept. Our smoothie disposables are available in our web shop.




# **VEGGIE**® EXPRESS





















# TASTY & HEALTHY

# FRESH FRUIT® EXPRESS

	Fresh Fruit Express	Article no.	Items per box	Price
MACCINA MAC	Smoothie Base Fruit Juice	171250	8 x 1,5 liter	<b>Distributor</b> € 17,28 excl. VAT € 18,84 incl. VAT
				Home delivery (NL) € 21,50 excl. VAT € 23,44 incl. VAT
2	<b>Tropical smoothie fruitmix</b> strawberry - banana	171430	20 x 150 g	<b>Distributor</b> € 17,28 excl. VAT € 18,84 incl. VAT
				Home delivery (NL) € 21,50 excl. VAT € 23,44 incl. VAT
Sales Sales	Sunshine smoothie fruitmix pineapple - mango	171431	20 x 150 g	<b>Distributor</b> € 17,28 excl. VAT € 18,84 incl. VAT
No.				Home delivery (NL) € 21,50 excl. VAT € 23,44 incl. VAT
State to	Paradise smoothie fruitmix mango - strawberry	171432	20 x 150 g	<b>Distributor</b> € 17,28 excl. VAT € 18,84 incl. VAT
and a				Home delivery (NL) € 21,50 excl. VAT € 23,44 incl. VAT
C.	Fantasy smoothie fruitmix raspberry - mango	171433	20 x 150 g	<b>Distributor</b> € 17,28 excl. VAT € 18,84 incl. VAT
498				Home delivery (NL) € 21,50 excl. VAT € 23,44 incl. VAT
	Sunset smoothie fruitmix raspberry - strawberry	171434	20 x 150 g	<b>Distributor</b> € 17,28 excl. VAT € 18,84 incl. VAT
				Home delivery (NL) € 21,50 excl. VAT € 23,44 incl. VAT



#### **FRESH FRUIT**® **EXPRESS**



Palmbeach smoothie fruitmix mango - banana

blueberry

171435

20 x 150 g

20 x 150 g

**Distributor** 

€ 17,28 excl. VAT € 18,84 incl. VAT

Home delivery (NL) € 21,50 excl. VAT € 23,44 incl. VAT



€ 17,28 excl. VAT € 18,84 incl. VAT

Home delivery (NL) € 21,50 excl. VAT € 23,44 incl. VAT



**VEGGIE® EXPRESS** 

Veggie Express	Article no.	Items per box	Delivery
Orange veggie smoothiemix carrot pepper yellow celery ginger	171438	20 x 150 g	<b>Distributor</b> € 16,00 excl. VAT € 17,44 incl. VAT
			Home delivery (NL) € 19,80 excl. VAT € 21,58 incl. VAT
<b>Green veggie smoothiemix</b> spinach broccoli parsnip apple	171439	20 x 150 g	<b>Distributor</b> € 16,00 excl. VAT € 17,44 incl. VAT
			Home delivery (NL) € 19,80 excl. VAT € 21,58 incl. VAT
Red veggie smoothiemix pepper red tomato carrot parsnip beetroot	171440	20 x 150 g	<b>Distributor</b> € 16,00 excl. VAT € 17,44 incl. VAT
			Home delivery (NL) € 19,80 excl. VAT € 21,58 incl. VAT



# FRESH FRUIT® EXPRESS



#### **Pina Colada Cocktail**

pineapple mango pina colada instantmix rum



#### **Baileys Cocktail**

strawberry banana baileys



#### **Gin Cocktail**

blueberry gin



#### **Red Daiquiri Cocktail**

raspberry strawberry rum

# TASTY, HEALTHY & ALCOHOL

# Cocktails

#### Pina Colada

To prepare a delicious Pina Colada cocktail quickly, we have the perfect solution. The Fresh Fruit Express Pina Colada Instant mix. You add this instant mix to the pineapple mango smoothie in the blender, together with alcohol, in order to prepare a fresh pina colada.

#### Blender

For best results, use the professional low-noise professional blenders of our own brand or one of our other brands These blenders are available starting at as little as € 200,- excl. VAT and are only available at Fresh Fruit Express webshop.

### Preparation method for other fruit cocktails

With the other fruit cocktails, replace the sunshine mix with the fruit mixes on the menu and the rum with Baileys, Gin or Vodka. Then also add 2 or 3 ice cubes.

#### **Preparation method Pina Colada**

- 1. Pour 250 ml Fresh Fruit Express smoothie base juice in a professional blender
- 2. Then empty the frozen Fresh Fruit Express pineapple and mango fruit bag of 150 g into the blender
- 3. Add 3 to 5 ice cubes and lemon juice
- 4. Add 50g of Fresh Fruit Express Pina Colada Instant mix.
- 5. Add 35 ml rum
- 6. Then mix your combination very finely
- 7. Pour the cocktail into a glass or a disposable cup and present it with a straw of at least 8 mm




Fresh Fruit Express Item no. Items per box Price

Pina Colada instantmix 120 consumptions

171245 **12 bags x 500 gr** 



# Viareggio



# The ice-cold coffee sensation



#### $(\mathbf{R})$

## Viareggio

### Viareggio Cool Cappuccino Concept

Cool Cappuccino has been a great success for years. More and more people are also discovering this refreshing coffee drink. Just as hot tea became ice tea, hot coffee is being drunk cold more and more.

Cool Cappuccino also appeals to new target groups such as young people. In short: cold coffee is hot. Viareggio is a handy Cool Cappuccino concept, with which you can respond easily to this increasing demand for cold coffee drinks. You can prepare a tasty and ice-cold cool cappuccino in the blender or slush in only 40 seconds.

#### **Benefits**

- Quick, easy and freshly prepared
- Long shelf life packaging
- -With 1 bag of 500 g of Viareggio Cool Cappuccino powder you can prepare up to 10 cups of Cool Cappuccino
- Very attractive margins

#### Slush

Of course, you can also prepare the Cool Cappuccino in a Slush machine. You combine 2 bags x 500 g of powder with 3 liters of full cream longlife milk. For the Baileys variant in the Slush, add 300 ml of Baileys with each 3 litres of milk.

#### Preparation method

- 1. Pour 100 ml of milk or water into the blender.
- 2. Then add 50 g or 3 scoops of Viareggio Cool Cappuccino instant mix per consumption.
- 3. Then add 3 to 12 **dry** ice cubes per consumption.
- 4. For the exclusive Baileys variant, replace 35 ml of milk with 35 ml of Baileys.
- 5. Press the Pulse button a few times until the ice is crushed. Then mix your combination in 40 seconds.
- 6. Present the Cool Cappuccino (possibly with whipped cream and cocao) with a straw in a 350 ml glass or disposable.

#### **Baileys**

For true lovers, replace 35 ml of milk with Baileys, giving the Viareggio Cool Cappuccino concept an exclusive appearance and taking advantage of Baileys' enormous brand awareness.

Viareagio Cod Cognostine Bostolista	Viareggio	Item no.	Items per box	Price
	Cool Cappuccino instantmix	171246	12 bags x 500 g	€ 66,00 excl. VAT € 71,94 incl. VAT

# **Smoothie bowls**

#### Smoothie bowls

Fresh Fruit Express introduced their smoothie concept in 2007. Consequently, the step to smoothie bowls was not so big for us. The thickness of the smoothie bowl differs from that of the smoothies. Moreover, you have the possibility to decorate the smoothie bowls with various toppings such as pieces of fruit, seeds, muesli, nuts or coconut grater. These toppings give the smoothie bowl their attractive appearance!

#### Why smoothiebowls?

In recent years, the smoothie bowl has really become a trend. It is quick to prepare and suitable for breakfast, lunch or as a snack. The full texture of the bowl in combination with the toppings gives a full feeling. You can finish the smoothie bowl yourself with toppings, so each bowl is unique!

#### Prices

For each smoothie bowl, you pay approximately  $\in$  1,05 for 100 ml of base smoothie juice and a bag of fruit mix. If you add 2 x 150 g bananas, you will end up with a price of approximately  $\in$  1,35 excluding toppings.

#### Serving tips

Serve your smoothie bowls, for example, in environmentally friendly handmade coconut bowls.

#### Preparation method


- 1. Pour 100 ml of smoothie base juice into the blender cup
- 2. Add 2 (frozen) bananas
- 3. Add the fruit mix of your choice
- 4. Blend briefly and at a low speed (setting 4 on the Fresh Fruit Express blender) for a firm mass
- 5. Put the toppings such as pieces of fruit, seeds, muesli, nuts or coconut grater on the smoothie bowl

#### Why Fresh Fruit Express?


When using our frozen sachets of fruit and smoothie base juice, you can enjoy a long shelf life. The high quality of our smoothie base juice in combination with the frozen fruit bags gives the unique taste of Fresh Fruit Express to the smoothie bowls. Our frozen fruit mixes are available at many distributors.


# FRESH FRUIT® EXPRESS





















# EASY, HEALTHY & FUN



## **Promotional material**

## Promoting smoothies at your location!

When selling the Fresh Fruit Express smoothie concept in your location you can use our Fresh Fruit Express promotional material, so you can promote our products. Request free posters, menus and table cards at Fresh Fruit Express to support our unique Smoothie concept. All promotional materials and disposables can be ordered at our website: www.freshfruit.express









# BOOST YOUR SALES

**Smoothie** 

freshly blended for you







### get the power • spinazie + broccoli + pastinaak + appel

#### Green Veggie Smoothie

- spinazie + broccoi + pastinaak + appei épinards + brocoli + panais + pomme spinach + broccoli + parsnip + apple espinacas + brócoli + chirivia + manzana spinat + brokkoli + patinake + apfel spinaci + broccoli + pastinaca + mela

#### Red Veggie Smoothie

great for your heart and blood

- paprika + tomaat + wortel + pastinaak + rode biet
- paprika + tomaat + wortel + pastinaak + rode biet polyron rouge + tomate + carotte + panais + betterave rouge
   pepper red + tomato + carrot + parsnip + beetroot pimiento rojo + tomate + zanahoria + chirivia + remolacha
   paprika rot + tomaten + karotten + pastinake + creb bate.
- rote bete
- peperone rosso + pomodoro + carota pastinaca + barbabietola rossa



100% fruit Smoothies, Milkshakes and Cocktails www.freshfruit.express

Cool Cappuccino

Cool Cappuccino with Baileys



#### **Smoothies**



# **FRESH FRUIT**



#### Cocktails





#### Tropical Smoothie

- aardbeien + banaan
- fraises + banane
   strawberry + banana
   fresa + plátano
- fragola + banana
- erdbeeren + banana



#### Sunset Smoothie

- frambozen + aardbeien framboises + fraises raspberry + strawberry frambuesa + fresa
- himbeeren + erdbeeren
- lampone + fragola



#### Pina Colada Cocktail

- ananas + mango + kokos + rum

  ananas + mangue + noix de coco + rhum

  pineapple + mango + coconut + rum

  piña + mango + coco + ron

  ananas + mango + kokosnuss + rum

Baileys Cocktail

• aardbeien + banaan + baileys

fraises + banane + baileys
 fraises + banane + baileys
 strawberry + banana + baileys
 fresa + plátano + baileys
 erdbeeren + banana + baileys
 fragola + banana + baileys

- ananas + mango + noce di cocco + rum



#### Sunshine Smoothie

- ananas + mango
   ananas + mangue
   pineapple + mango
- piña + mango
- ananas + mango

Paradise Smoothie

- mango + aardbeien
- mangue + fraises
- mango + strawberry
   mango + fresa
   mango + erdbeeren
- mango + fragola



- frambozen + mango framboises + mangue raspberry + mango frambuesa + mango
- himbeeren + mango lampone + mango

Your fruit smoothie is freshly blended with 100% fruit.



#### Palmbeach Smoothie

- mango + banaan
- mangue + banane
   mango + banana
   mango + plátano
   mango + banana
   mango + banana
   mango + banana



#### Blueberry Smoothie

Fruit Milkshakes

• fruchtmischung + eiscreme • mix di frutta + gelato

fruitmix + ijs
 mélange de fruits + crème glacée
 fruitmix + icecream
 mezcla de frutas + helado

- myrtilles
   blueberry
   arandano
   heidelbeeren
- mirtillo




Gin Cocktail

- bosbessen + gin
- myrtilles + gin
- blueberry + gin
  arandano + ginebra
  heidelbeeren + gin
  mirtillo + gin



#### Red Daiquiri Cocktail

- frambozen + aardbeien + rum framboises + fraises + rhum raspberry + strawberry + rum frambuesa + fresa + ron himbeeren + erdbeeren + rum











#### TROPICAL SMOOTHIE

- aardbeien + banaan
- fraises + banane
- strawberry + banana
- fresa + plátano
- erdbeeren + banana
- fragola + banana



#### **SUNSHINE SMOOTHIE**

- ananas + mango
- ananas + mangue
- pineapple + mango
- piña + mango
- ananas + mango
- ananas + mango



#### PARADISE SMOOTHIE

- mango + aardbeien
- mangue + fraises
- mango + strawberry
- mango + fresa
- mango + erdbeeren
- mango + fragola



#### **FANTASY SMOOTHIE**

- frambozen + mango
- framboises + mangue
- raspberry + mango
- frambuesa + mango
- himbeeren + mango
- lampone + mango



#### **SUNSET SMOOTHIE**

- frambozen + aardbeien
- framboises + fraises
- raspberry + strawberry
- frambuesa + fresa
- himbeeren + erdbeeren
- lampone + fragola



#### PALMBEACH SMOOTHIE

- mango + banaan
- mangue + banane
- mango + banana
- mango + plátano
- mango + banana
- mango + banana



#### **BLUEBERRY SMOOTHIE**

- bosbessen
- myrtilles
- blueberry
- arandano
- heidelbeeren
- mirtillo



#### FRUIT MILKSHAKES

- fruitmix + ijs
- mélange de fruits + crème glacée
- fruitmix + icecream
- mezcla de frutas + helado
- fruchtmischung + eiscreme
- mix di frutta + gelato



#### PINA COLADA COCKTAIL

#### FRESH Range Hokos + rum

- ana TXPRESSe + noix de coco + rhum
- pineapple + mango + coconut + rum
- piña + mango + coco + ron
- ananas + mango + kokosnuss + rum
- ananas + mango + noce di cocco + rum



#### **BAILEYS COCKTAIL**

- aardbeien + banaan + baileys
- fraises + banane + baileys
- strawberry + banana + baileys
- fresa + plátano + baileys
- erdbeeren + banana + baileys
- fragola + banana + baileys



#### GIN COCKTAIL

- bosbessen + gin
- myrtilles + gin
- blueberry + gin
- arandano + ginebra
- heidelbeeren + gin
- mirtillo + gin



#### **RED DAIQUIRI COCKTAIL**

- frambozen + aardbeien + rum
- framboises + fraises + rhum
- raspberry + strawberry + rum
- frambuesa + fresa + ron
- himbeeren + erdbeeren + rum
- lampone + fragola + rum



## ORRESH FRUITE SMOOTHIE

#### detox your body

- wortel + paprika + knolselderij + gember
- carrot + pepper yellow + celery + ginger
- zanahoria + pimiento amarillo + apio + jengibre
- carotte + poivron jaune + céleri + gingembre
- karotten + paprika gelb + sellerie + ingwer
- carota + peperone giallo + sedano + zenzero



#### GREEN VEGGIE SMOOTHIE

#### get the power

- spinazie + broccoli + pastinaak + appel
- spinach + broccoli + parsnip + apple
- espinacas + brócoli + chirivía + manzana
- épinards + brocoli + panais + pomme
- spinat + brokkoli + patinake + apfel
- spinaci + broccoli + pastinaca + mela



#### **RED VEGGIE SMOOTHIE**

#### great for your heart and blood

- paprika + tomaat + wortel + pastinaak + rode biet
- pepper red + tomato + carrot + parsnip + beetroot
- pimiento rojo + tomate + zanahoria + chirivía + remolacha
- poivron rouge + tomate + carotte + panais + betterave rouge
- paprika rot + tomaten + karotten + pastinake + rote bete
- peperone rosso + pomodoro + carota pastinaca + barbabietola rossa

# FRESH FRUIT® EXPRESS Smoothies

No added Sugar





# Cool Cappuccino



Ice Cold
Coffee Sensation

Viareggio®

www.viareggio.nu



# Cool Cappuccino

Ice Cold Coffee Sensation

Viareggio®

www.viareggio.nu

# Viareggio®

Ice Cold Coffee Sensation



Cool Cappuccino

Cool Cappuccino with Baileys





# **Blenders**

#### Fresh Fruit Express-blenders

Easy to use, simple and with perfect results. The Fresh Fruit Express blenders are very suitable for the preparation of our products.

#### **Jars**

The Fresh Fruit Express jars have an unique round shape with measuring stripes to measure our smoothie base fruit juice volume. They are equipped with four sharp blender blades to blend the frozen mixes and juice every time into a delicious smoothie.

#### Sound Enclosure

The blenders which are equipped with a sound enclosure reduce the noise with at least 20%.

#### **Smoothie programming**

The blender has 4 pre-programmed keys: 1, 2 and 3 for 1, 2 and 3 smoothies and 4 for low-noise preparation. The blender stops automatically.

#### Warranty and general conditions

When you buy a blender you receive 1 year of warranty. We do not provide warranty on the jars. The jars can't be cleaned in a dishwasher. The fruit mixes should not be stored colder than minus 20 degrees for easy blending.

EXCELLENT VALUE FOR MONEY

# FRESH FRUIT® EXPRESS



## FRESH FRUIT EXPRESS BLENDER INCLUDING SOUND ENCLOSURE WITH 2 JARS

**SALE!** € 300,00 excl. VAT

EXTRA jar € 60,00 excl. VAT

Capacity jar: 1,5 litre

Size blender: W 215 x D 274 x H 449 mm

Power: 2200 W or 3 HP

Jar: BPA-free

Program: 4 pre-programmed keys: 1, 2 and 3 smoothies

and 4 for low-noise preparation.

Colour: Black

Speed: 27.000 – 30.000 rotations p/m

Article number FFE0020

blender:

Article number jar: FFE0022



# FRESH FRUIT® EXPRESS



### FRESH FRUIT EXPRESS BLENDER WITHOUT SOUND ENCLOSURE WITH 2 JARS

**SALE!** € 200,00 excl. VAT

EXTRA jar € 60,00 excl. VAT

Capacity jar: 2 litre

Size blender: W 235 x D 265 x H 520 mm

Power: 2200 W of 3 HP

Jar: BPA-free

Program: 4 pre-programmed keys: 1, 2 and 3 smoothies

and 4 for low-noise preparation.

Colour: Black

Speed: 27.000 – 30.000 rotations p/m

Article number FFE0010

blender:

Article number jar: FFE0012

# FRESH FRUIT® EXPRESS



### WARING MX1500XTSEE BLENDER WITH SOUND ENCLOSURE

**SALE!** Waring Blender with 1 jar: € 595,00 excl. VAT **SALE!** Waring Blender with 2 jars: € 695,00 excl. VAT EXTRA jar € 60,00 excl. VAT

Capacity jar: 1,9 litre

Size blender: W 240 x D 230 x H 530 mm

Power: 1500 W

Jar: BPA-free

Program: 4 self-programmable blend cycles

Colour: Black

Speed: 45.000 rotations p/m

Article number FFE0030

blender:

Article number jar: FFE0031



#### **FRESH FRUIT® EXPRESS**

**Fresh Fruit Express** Content Article **Price** no.

FRESH FRUIT



JAR FOR FRESH FRUIT **EXPRESS BLENDER WITH SOUND ENCLOSURE** 

1,5L FFE0022 € 60,00 excl. VAT

FRESH FRUIT®



JAR FOR FRESH FRUIT **EXPRESS BLENDER WITHOUT SOUND ENCLOSURE** 

2L

FFE0012 € 60,00 excl. VAT



JAR FOR WARING MX1500XT- 1,9L FFE0031 **SEE WITH SOUND ENCLOSURE** 

€ 150,00 excl.

VAT

# Slush

#### Viareggio Cool Cappuccino

A slush machine is perfect for making our Viareggio Cool Cappuccino. With 3 litres of full cream long-life milk and 2 bags of 500 g of Viareggio Cool Cappuccino instant mix, you can prepare Viareggio Cool Cappuccino in the slush. For the variant with Baileys, add 300 ml. You can also replace all or part of the milk with water. Our preference is for long-life full cream milk.

The Viareggio Cool Cappuccino can be kept in the slush for 5 days.

#### Pina Colada en Pina Colada milkshake

You can also prepare a delicious Pina Colada, Pina Colada milkshake or Pina Colada 0.0% easy and quickly with a slush. Perfect for your counter or bar. You combine 2 bags x 500 g of Pina Colada instant mix with 3 litres of full cream milk for the Pina Colada milkshake. For the Pina Colada with alcohol, add vodka and lemon juice.

The Pina Colada (milkshake) can be kept in the slush for 5 days.

#### Cofrimell

Cofrimell slush machines are perfect for Cool Cappuccino and Pina Colada. Cofrimell, a family owned company from the neighbourhood of Rome, has continuously been developing their products since 1981 and has always been synonymous with trust and a constant factor for quality and design.

#### Ugolini

Ugolini's slush machines are also ideal for preparing our Cool Cappuccino and Pina Colada. Very stylish and space-saving.

#### Warranty and general conditions

On our slush machines, you get 1 year warranty.



## FRESH FRUIT® EXPRESS

#### Fresh Fruit Express

#### **Price**



#### **COFRIMELL SLUSH BLACK 1 X 6 LITER**

**SALE!** € 695,00 excl. VAT **SALE!** € 840,95 incl. VAT

Dimensions 22x48x71 cm (wxdxh)

Material Stainless steel

Model Aurora
Execution Elektric
Power 350 Watt
Articlenumber SlushC1x6



#### **COFRIMELL SLUSH BLACK 2 X 6 LITER**

**SALE!** € 995,00 excl. VAT **SALE!** € 1.203,95 incl. VAT

Dimensions 44x48x71 cm (wxdxh)

Material Stainless steel

Model Aurora
Execution Elektric
Power 550 Watt
Articlenumber SlushC2x6



#### **COFRIMELL SLUSH BLACK 1 X 10 LITER**

**SALE!** € 795.00 excl. VAT **SALE!** € 961.95 incl. VAT

Dimensions 21x53x84 cm (wxdxh)

Material Stainless steel Model Oasis Standard

Execution Elektric
Power 530 Watt
Articlenumber Slush C1x10

#### **COFRIMELL SLUSH BLACK 2 X 10 LITER**

**SALE!** € 1.095,00 excl. VAT **SALE!** € 1.324,95 incl. VAT

Dimensions 40x53x84 cm (wxdxh)

Material Stainless steel Model Oasis Standard

Execution Elektric
Power 830 Watt
Articlenumber Slush C2x10

# Disposables

#### **Smoothie experience**

With the disposables of Fresh Fruit Express, we offer you a real smoothie experience. Moreover, they make the smoothie look delicious and the product recognisable for the customer.

#### **Take Away**

Fresh Fruit Express disposables are ideal for home delivery or take away.



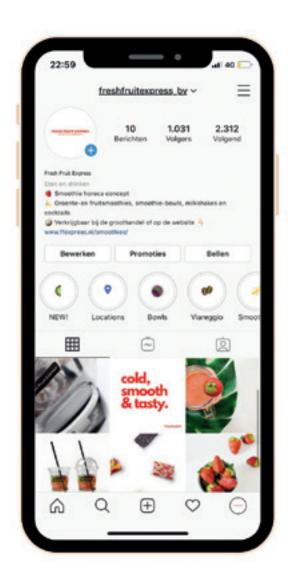
FUN & EASY

# FRESH FRUIT® EXPRESS

	Fresh Fruit Express	Article no.	Items per box	Price			
	Smoothie cups with print						
	300 ml	259004	20 x 50 units (1000 units)	€ 73,00 excl. VAT			
	400 ml	259000	20 x 50 units (1000 units)	€ 76,00 excl. VAT			
187 187	Smoothie cups without print						
	400 ml	259001	20 x 50 units (1000 units)	€ 61,00 excl. VAT			
	Lid bubble						
	300 ml	259006	20 x 50 units (1000 units)	€ 31,00 excl. VAT			
	400 ml	259002	Box of 20 x 50 units (1000 units)	€ 31,00 excl. VAT			
	Lid flat						
	300 ml	259007	20 x 50 units (1000 units)	€ 31,00 excl. VAT			
	400 ml	259003	20 x 50 units (1000 units)	€ 31,00 excl. VAT			
	Smoothie straws 8mm						
	Smoothie straws 8mm plastic	259008	40 x 250 units (10.000 units)	€ 61,00 excl. VAT			
	Smoothie straws 8mm plastic	259010	20 x 250 units (5000 units)	€ 39,00 excl. VAT			
	Smoothie straws 8mm paper	259009	10 x 250 units (25000 units)	€ 80,00 excl. VAT			

# FRESH FRUIT® EXPRESS

## **FOLLOW US!**



- @freshfruitexpress\_bv
- @freshfruitexpressbv
- Fresh Fruit Express

www.freshfruit.express

## **#FRESHFRUITEXPRESS**



## LOVE













LIKE















# <u>Preparation manual Blenders Fresh Fruit Express (FFE)</u> OTJ 800, Moosha, Vita Easy and Solis Perfect Blender Pro

#### FRUIT OR VEGGIE SMOOTHIE









- Pour **250 ml** Fresh Fruit Express Smoothie Express base fruit juice\* for each fruit smoothie or 300 ml Fresh Fruit Smoothie Express base fruit juice\* for each veggie smoothie in the blender.
- Put 1 **frozen** Fresh Fruit Express bag or 1 **frozen** Veggie Express bag with 150 g of frozen fruit or frozen vegetables in the blender.
- Then turn on the blender and wait for about 30-40 seconds until the smoothie is blended. 2 and 3 smoothies need about 15 to 45 seconds longer. **One veggie smoothie takes about the same time as 2 Fruit Smoothies.** (for the OTJ 800 blender, 35 sec. for 1 fruit smoothie, 60 sec. for 2 fruit smoothies and 90 sec. 3 fruit smoothies, FFE blender, push button 1 for 1 fruit smoothie, button 2 for 2 smoothies, button 3 for 3 fruit smoothies and button 4 for 1 fruit smoothie with less noise)
- Then turn off the blender again.
- Pour the smoothie into a large glass (400 ml) or our special smoothie disposable cup and present them with our coloured straws with a diameter of 8 mm (see our web shop).



<sup>\*</sup> You use Fresh Fruit Express Smoothie Base Fruit juice 100% fruit.

#### FRUIT MILKSHAKE

- Pour **250 ml** Fresh Fruit Express Smoothie Express base fruit juice\* in the blender.
- Put 1 **frozen** Fresh Fruit Express bag with 150 g of frozen fruit in the blender.
- Add soft ice-cream, milkshake or 2 scoops of ice-cream for each milkshake.
- Then turn on the blender and wait until the fruit milkshake is blended. 2 and 3 fruit milkshakes need about 30 to 60 seconds longer.







# Preparation manual Blenders Fresh Fruit Express (FFE) OTJ 010, FFE, Vita Easy and Solis Perfect Blender Pro FRESH PINA COLADA / COCKTAILS

- Pour 250 ml FFE Base fruit juice in the blender for each cocktail.
- Add 35 ml Bacardi Lemon or rum\* for each Pina Colada\*\*.
- Put 1 **frozen** FFE bag with 150 g of pineapple mango\*\*\* in the blender for the Pina Colada cocktail. With Pina Colada and Red Daiquiri, you can add lemon juice.
- Add two spoons of our FFE Pina Colada instant mix (50 gr.) for each Pina Colada\*\*\*\*.
- Add another 3-5 ice cubes.
- Then turn on the blender and wait until the cocktails are blended.
- Pour the smoothie into a large glass (400 ml) or our special smoothie disposable cup and present them with our coloured straws with a diameter of 8 mm (see our web shop).
- \* For our other cocktails replace the rum by Baileys, Gin or Vodka (see our menu card).
- \*\* For a Pina Colada or other fruit cocktail without alcohol, don't add alcohol.
- \*\*\* For our other cocktails use our smoothie fruit mixes which are mentioned on the menu card.
- \*\*\*\* Don't use coco powder for our other cocktails.

- Order our Smoothie and transparent cups and coloured straws at our web shop on the website.
- It is not necessary to wash the jars every time with water after blending. Blend from light to dark.
- Don't use the dishwasher, because it shortens the life of your jars.
- With FFE Smoothie Base fruit juice your fruit smoothies are 100% fruit and contain less calories. Also perfect as the base for our veggie smoothies.
- It is very important that you don't freeze your fruit and veggie mixes colder than minus 18-20 degrees.
- You can prepare your smoothie in advance, because our smoothies don't start separating for 4-6 hours in the fridge. Smoothies can be sold for 48 hours after preparation. You can prepare 60 smoothies in 15min.
- If you blend large quantities remove the frozen bags from the freezer at least 5 minutes in advance. Blend the fruit mixes with largest fruit chunks at the end (for example Mango-Banana).
- Don't add ice cubes with our smoothies and fruit milkshakes. With cocktails, you can add ice cubes.
- You can also use our fruit smoothies/cocktails as fruit shots with a High Tea, reception or like an amuse
- De fruit milkshake is also used as dessert. (for example: raspberry-mango with chocolate ice-cream).
- It is also fun to offer different small 100 ml smoothies as Smoothie festival.
- Don't blend more than 3 fruit or veggie smoothies at the same time. Your jar will break!
- We advise you to use the IKEA Godis glass 40 cl (is 400 ml or 400 cc).
- You can also prepare a Pina Colada milkshake with 3 litres of full cream long-life milk and 2 x 500g Pina Colada Instant mix in a Slush. 5 days shelf life. Slush machines are available at our website.



# Preparation manual Blenders Fresh Fruit Express (FFE) with Waring blender

#### FRUIT OR VEGGIE SMOOTHIE

- Pour 250 ml Fresh Fruit Express Smoothie Express base fruit juice\* for each fruit smoothie
  or 300 ml Fresh Fruit Smoothie Express base fruit juice\* for each veggie smoothie in the
  blender.
- Put 1 **frozen** Fresh Fruit Express bag or 1 frozen Veggie Express bag with 150 g of frozen fruit or frozen vegetables in the blender.
- Then turn on the blender and push button 1 for 1 fruit smoothie, button 2 for 2 fruit smoothies and button 3 for 3 fruit smoothies, button 4 is for 1 fruit smoothie with less noise. One veggie smoothie takes about the same time as 2 fruit smoothies.
- Then turn off the blender again.
- Pour the smoothie into a large glass (400 ml) or our special smoothie disposable cup and present them with our coloured straws with a diameter of 8 mm (see our webshop).



<sup>\*</sup> You use Fresh Fruit Express Smoothie Base Fruit juice 100% fruit.

#### FRUIT MILKSHAKE

- Pour **250 ml** Fresh Fruit Express Smoothie Express base fruit juice\* in the blender.
- Put 1 frozen Fresh Fruit Express bag with 150 g of frozen fruit in the blender.
- Add soft serve ice-cream, milkshake or 2 scoops of ice-cream for each milkshake.
- Then turn on the blender and push button 2 and wait until the fruit milkshake is blended. 2 fruit milkshakes can be blended with button 3.







# Preparation manual Blenders Fresh Fruit Express (FFE) with Waring blender

#### FRESH PINA COLADA / COCKTAILS

- Pour 250 ml FFE Base fruit juice in the blender for each cocktail.
- Add 35 ml Bacardi Lemon or rum\* for each Pina Colada\*\*.
- Put 1 **frozen** FFE bag with 150 g of pineapple mango\*\*\* in the blender for the Pina Colada cocktail. With Pina Colada and Red Daiquiri, you can add lemon juice.
- Add two spoons of our FFE Pina Colada instant mix (50 gr.) for each Pina Colada\*\*\*\*.
- Then add 3-5 ice cubes.
- Then turn on the blender and wait until the cocktails are blended. Button 2 is for 1 cocktail.
- Pour the smoothie into a large glass (400 ml) or our special smoothie disposable cup and present them with our coloured straws with a diameter of 8 mm (see our webshop).
- \* For our other cocktails replace the rum by Baileys, Gin or Vodka (see our menu card).
- \*\* For a Pina Colada or other fruit cocktails without alcohol don't add alcohol.
- \*\*\* For our other cocktails use our smoothie fruit mixes which are mentioned on the menu card.
- \*\*\*\* Don't use coco powder for our other cocktails.

- Order our Smoothie and transparent cups and coloured straws at our webshop on the website.
- It is not necessary to wash the jars every time with water after blending. Blend from light to dark.
- Don't use the dishwasher, because it shortens the life of your jars.
- With FFE Smoothie Base fruit juice your fruit smoothies are 100% fruit and contain less calories. Also perfect as the base for our veggie smoothies.
- It is very important that you don't freeze your fruit and veggie mixes colder than minus 18-20 degrees.
- You can prepare your smoothie in advance, because our smoothies don't go separating for 4-6 hours in the fridge. Smoothies can be sold for 48 hours after preparation. You can prepare 60 smoothies in 15min.
- If you blend large quantities remove the frozen bags from the freezer at least 5 minutes in advance. Blend the fruit mixes with largest fruit chunks at the end (for example Mango-Banana).
- Don't add ice cubes with our smoothies and fruit milkshakes. With cocktails, you can add ice cubes.
- You can also use our fruit smoothies/cocktails as fruit shots with a High Tea, reception or like an amuse
- De fruit milkshake is also used as dessert. (for example: raspberry-mango with chocolate ice-cream).
- It is also fun to offer different small 100 ml smoothies as Smoothie festival.
- Don't blend more than 3 fruit or veggie smoothies at the same time. Your jar will break!
- We advise you to use the IKEA Godis glass 40 cl (is 400 ml of 400cc).
- You can also prepare a Pina Colada milkshake with 3 litre full cream long-life milk and 2 x 500g Pina Colada Instant mix in a Slush. 5 days shelf life. Slush machines are available at our website.



# Preparation manual Viareggio Cool Cappuccino OTJ 800, FFE (Fresh Fruit Express), Vita Easy Blender

#### **Cool Cappuccino**

- Pour **100 ml** milk or water for each Cool Cappuccino in the blender.
- Add 50 g or 3 spoons Viareggio Cool Cappuccino instant mix.
- Add (soft serve) ice-cream or 3-12 dry ice cubes for each Cool Cappuccino. After blending the cool cappuccino should have the same thickness as a smoothie.
- For FFE: First push Pulse several times to crush the ice and then push button 1 (35s), 2 (60s) or 3 (90s) for 1 to 3 Cool Cappuccinos.
- Pour the smoothie into a large glass (400 ml) or our special transparent disposable cup and present them with our coloured straws with a diameter of 8 mm (see web shop).
- You could add some cream or cacao powder on the top.







#### **Cool Cappuccino with Baileys**

- Pour 35 ml Baileys and 65 ml milk or water for each Cool Cappuccino in the jar.
- Add 50 g or 3 spoons Viareggio Cool Cappuccino instant mix.
- Add (soft serve) ice-cream or 3-12 dry ice cubes for each Cool Cappuccino. After blending
  the cool cappuccino should have the same thickness as a smoothie.
- For FFE: First push Pulse several times to crush the ice and then push button 1 (35s), 2 (60s) or 3 (90s) for 1 to 3 Cool Cappuccino's.
- Pour the smoothie into a large glass (400 ml) or our special transparent disposable cup and present them with our coloured straws with a diameter of 8 mm (see web shop).
- You could add some cream or cacao powder on the top.

- Put the Cool Cappuccino powder in a plastic container for easy to use operations.
- Table cards and posters, you can order through our website or your local distributor.
- You can also prepare the Cool Cappuccino with 3 litres of full cream long-life milk and 2 x 500g Cool Cappuccino Instant mix in a Slush. 5 days shelf life. Slush machines are available at our website. For Baileys version add 300 ml of Baileys.
- Order our Smoothie and transparent cups and coloured straws at our webshop on the website.
- We advise you to use the IKEA Godis glass 40 cl (is 400 ml of 400 cc).



# Preparation manual Viareggio Cool Cappuccino with Waring blender

#### **Cool Cappuccino**

- Pour **100 ml** milk or water for each Cool Cappuccino in the blender.
- Add **50 g** or **3 spoons Viareggio Cool Cappuccino instant mix.**
- Add (soft serve) ice-cream or 3-12 dry ice cubes for each Cool Cappuccino. After blending the cool cappuccino should have the same thickness as a smoothie.
- First push Pulse several times to crush the ice and then push button 1, 2 or 3 for 1 to 3 Cool Cappuccino's.
- Pour the smoothie into a large glass (400 ml) or our special transparent disposable cup and present them with our coloured straws with a diameter of 8 mm (see webshop).
- You could add some cream or cacao powder on the top.







#### **Cool Cappuccino with Baileys**

- Pour 35 ml Baileys and **65 ml** milk or water **for each** Cool Cappuccino in the jar.
- Add 50 g or 3 spoons Viareggio Cool Cappuccino instant mix.
- Add (soft serve) ice-cream or 3-12 dry ice cubes for each Cool Cappuccino. After blending
  the cool cappuccino should have the same thickness as a smoothie.
- First push Pulse several times to crush the ice and then push button 1, 2 or 3 for 1 to 3 Cool Cappuccino's.
- Pour the smoothie into a large glass (400 ml) or our special transparent disposable cup and present them with our coloured straws with a diameter of 8 mm (see web shop).
- You could add some cream or cacao powder on the top.

- Put the Cool Cappuccino powder in a plastic container for easy to use operations.
- Table cards and posters, you can order through our website or your local distributor.
- You can also prepare the Cool Cappuccino with 3 litres of full cream long-life milk and 2 x 500 g Cool Cappuccino Instant mix in a Slush. 5 days shelf life. Slush machines are available at our website. For the Baileys version, add 300 ml of Baileys.
- Order our Smoothie and transparent cups and coloured straws at our web shop on the website
- We advise you to use the IKEA Godis glass 40 cl (equals 400 ml or 400 cc).



# FRESH FRUIT® EXPRESS

### General Price List Benelux 1 January 2020

FFF = Fresh Fruit Expres

FFE = Fresh Fruit Exp	ress							
Brand		FFE				Contents	Price*	Price
		Article- number				Box	Box	per Unit
Fresh Fruit Express	webshop / distributor**	171245	Pina Co	olada instant mix	(no shipping costs)	12 x 500 g	€ 66,00	€ 5,50
Viareggio	webshop / distributor**	171246	Cool C	appuccino Instant Mix (0,55 per glass)	(no shipping costs)	12 x 500 g	€ 66,00	€ 5,50
Fresh Fruit Express	distributor	171250	Smootl	nie Base		8 x 1,5 litres	€ 17,28	€ 2,16
Fresh Fruit Express	distributor	171430	Tronica	al Smoothie Fruit mix strawberries - banana		20 x 150 g	€ 18,07	€ 0,90
Fresh Fruit Express	distributor	171431		ne Smoothie Fruit mix pineapple-mango		20 x 150 g	€ 18,07	€ 0,90
Fresh Fruit Express	distributor	171432		se Smoothie Fruit mix mango strawberries		20 x 150 g	€ 18,07	€ 0,90
Fresh Fruit Express	distributor	171433		y Smoothie Fruit mix raspberry mango		20 x 150 g	€ 18,07	€ 0,90
Fresh Fruit Express	distributor	171434		Smoothie Fruit mix raspberry strawberries		20 x 150 g	€ 18,07	€ 0,90
·				, ,		-		
Fresh Fruit Express Fresh Fruit Express	distributor wholesaler	171435 171436		each Smoothie Fruit mix mango-banana rry Smoothie Fruit mix blueberries		20 x 150 g	€ 18,07 € 18,07	€ 0,90 € 0,90
Fresh Fruit Express	wholesaler	171430	bluebe	rry smootnie Fruit mix blueberries		20 x 150 g	€ 16,07	€ 0,90
Veggie Express	distributor	171438	Orange	Smoothie Veggie Mix		20 x 150 g	€ 16,00	€ 0,80
Veggie Express	distributor	171439	Green	Smoothie Veggie Mix		20 x 150 g	€ 16,00	€ 0,80
Veggie Express	distributor	171440	Red Sm	noothie Veggie Mix		20 x 150 g	€ 16,00	€ 0,80
Fresh Fruit Express	webshop / distributor**	259000	FFE Sm	noothie Cup 400 ml	(no shipping costs)	20 x 50 units	€ 76,00	€ 0,08
Fresh Fruit Express	webshop / distributor*	259001	FFE Bla	ank cup 400 ml	(no shipping costs)	20 x 50 units	€ 61,00	€ 0,06
Fresh Fruit Express	webshop / distributor*	259002	FFE Lic	l bubble 400 ml	(no shipping costs)	20 x 50 units	€ 31,00	€ 0,03
Fresh Fruit Express	webshop / distributor*	259003	FFE Lic	i flat 400 ml	(no shipping costs)	20 x 50 units	€ 31,00	€ 0,03
Fresh Fruit Express	webshop / distributor**	259004	FFE Sm	noothie Cup 300 ml	(no shipping costs)	20 x 50 units	€ 73,00	€ 0,07
Fresh Fruit Express	webshop / distributor**	259006	FFE Lic	I bubble 300 ml	(no shipping costs)	20 x 50 units	€ 31,00	€ 0,03
Fresh Fruit Express	webshop / distributor*	259007	FFE Lic	I flat 300 ml	(no shipping costs)	20 x 50 units	€ 31,00	€ 0,03
Fresh Fruit Express	webshop / distributor**	259008	Smootl	nie straws 8 mm red/yellow/black cap	(no shipping costs)	10,000 units	€ 61,00	€ 0,006
Fresh Fruit Express	webshop / distributor**	259010	Smootl	nie straws 8 mm red/yellow/black cap	(no shipping costs)	5000 units	€ 39,00	€ 0,008
Fresh Fruit Express	webshop / distributor**	259009	Smootl	nie straws 8 mm red/yellow/black paper	(no shipping costs)	2500 units	€ 80,00	€ 0,032
IKEA	IKEA	60277921	365+ g	lass 450 ml		6 x 450 ml	4,12	€ 0,69
Fresh Fruit Express	webshop		FFE Ble	ender Professional Incl. 2 cups 2200 W				€ 200,00
Fresh Fruit Express	webshop		FFE Ble	ender Professional with sound hood incl. 2 cups 2	200 W		SALE!	€ 300,00
Fresh Fruit Express	webshop		Waring	Blender Professional with sound hood incl. 2 $\mathrm{cu}$	ps			€ 795,00
Fresh Fruit Express	webshop		FFE Ble	ender cup				€ 60,00
Fresh Fruit Express	webshop		Waring	Blender cup				€ 150,00
DOIGE 5	Constable 400 til			DDICE - Vennie County : 100 III				
	Smoothie 400 ML			PRICE: Veggie Smoothie 400 ML	60.00			
FRUIT MIX			€ 0,90	VEGGIE MIX	€ 0,80			
250 ML SMOO	OTHIE BASE		€ 0,36	300 ML SMOOTHIE BASE	€ 0,43			
Total			€ 1,26	Total	€ 1,23			

<sup>\*\*</sup> Your distributor can order the Disposables and Pina Colada / Cool Cappuccino instant mix for you at Froster or Romeck (B)

Website / shop : www.freshfruit.express E-mail: uko@freshfruit.express Telephone: +31 (0)167-54 04 00

Logistiek Benelux en Frankrijk: Leen Menken Foodservice Logistics: +31-(0)79-363 41 70

#### Fresh Fruit Express International BV

Nassaulaan 9 4651 AA Steenbergen NB

Tel Nederland: +31 (0) 167 54 04 00 Tel Belgie: +32 (0)2 40 00 898

E-mail: uko@freshfruit.express Facebook: freshfruitexpress Instagram: freshfruitexpress\_bv

#### **Logistiek Benelux:**

Leen Menken Foodservice Logistics Chroomstraat 155 2718 RJ Zoetermeer Nederland

Tel: +31 (0)79-363 41 70 E-mail: freshfruitexpress@leenmenken.nl

#### **Return instruction**

#### blenders and jars for repair

Remember that the blender jars should not be washed in the dishwasher. This significantly shortens the life of your jar and blender. Don't blend our smoothies mixes colder than 19 degrees in the blender for easy blending. Otherwise the knives in the blender may break off or the blender socket (in which you put the jar) may be damaged.

**Step 1:** Send your jar or blender directly to our mechanic at the following address:

Transport Partners to Fresh Fruit Express Bronkhorststraat 8 4651 SZ Steenbergen Holland

Step 2: Clearly state the return address and the problem on a note.

**Step 3:** To return a Waring blender, remove the sound enclosure and rubber mat and store the 3 screws! **In other words, only send the bottom of the Waring blender.** 

# www.freshfruit.express



# ENJOY HEALTHY